



**SIEMENS** 

# Rely on the Number One Source for Medium Voltage AC Drives

Siemens has the largest installed base of medium voltage AC drives. We serve all segments of the market, as we're the only company that offers drives from 300 to 160,000 HP (225 to 120,000 kW).

Selecting the right drive system for your application – no matter what the industry or application – means your maintenance costs go down while your production numbers stay high. The right system even means lower operating costs when your new drive allows you to build a more energy efficient process.

The Perfect Harmony drive from Siemens is the world's best-selling medium voltage AC drive. And there is good reason it should be your drive. For most applications, installing a Perfect Harmony Variable Frequency Drive can immediately slash energy costs, improve productivity and protect the environment.


Unlike conventional power control technology, the Perfect Harmony AC drive is easy to use and maintain. Plus, the soft start features of the Perfect Harmony decrease stresses that can limit the life of your equipment.

# The Business Behind a Variable Frequency Drive

If you haven't installed a VFD yet, you're letting thousands of dollars of energy costs eat away at your bottom line every month.


The culprit? An inefficient process.

The US Department of Energy (DOE) says that industrial motors consume over a billion kilowatt hours of energy each year – 50 percent of the world's energy usage. System improvements such as improved sizing and proper matching to load, use of more efficient drive trains, and use of adjustable speed drives will help drive energy usage down, according to the DOE. That means the right drive helps you drive cost out of your operation.



# Getting the Right Service and Support Helps, Too

The Siemens difference is apparent from the first meeting. Our experts have tailored thousands of systems. So you'll see right away that we have the right level of power conversion experience to help select the right drives to streamline your process.



# The Perfect Harmony of Performance, Process and Technology

### Designed for Maximum Versatility, Efficiency and Reliability

The patented, integrated design of the Perfect Harmony drive ensures a level of reliability, efficiency and versatility that is unmatched in the power controls industry. The Perfect Harmony is designed to withstand failures that would overwhelm conventional drive systems.

# Proven Solutions for Every Industry

The most successful medium voltage drive ever built, the Perfect Harmony is used in thousands of applications around the world. From water treatment to power generation to oil and gas production, we can provide a custom-engineered Perfect Harmony drive to maximize your process.

# Setting the Standard in Power Conversion

Since its introduction in 1994, the Perfect Harmony drive has revolutionized power conversion and continues to set industry standards for reliability and innovation. However, advances are made without "reinventing the wheel" like other drive manufacturers. We have maintained the Perfect Harmony's core topology and continue to advance its capability, ensuring life-cycle product support. The Perfect Harmony of today represents an evolution founded on experience garnered from our huge installation base.



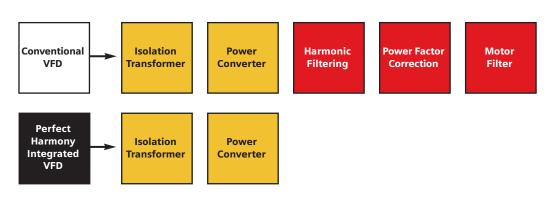




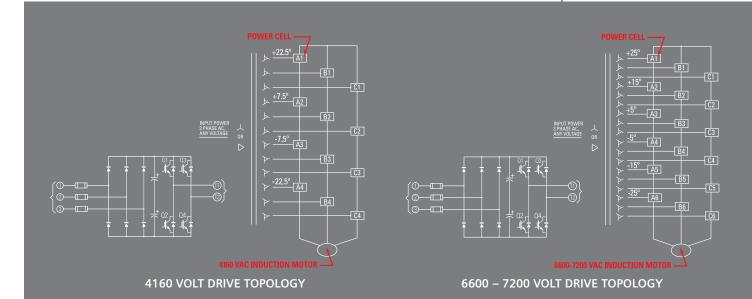
# Designed for Maximum Versatility, Efficiency and Reliability

# What is an Integrated Variable Frequency Drive (VFD)?

A traditional VFD features up to five separate components, such as harmonic filter, power factor correction, transformer, power converter, and motor filter. However, the Perfect Harmony's topology integrates these elements so an isolation transformer and power converter are the only major components required. The integrated system allows for quick, easy and less expensive installations and start-ups. Shortening your outages and process downtime gives you more project flexibility.







# **Perfect Harmony Topology Structure**

In the Perfect Harmony, a series of low voltage cells are linked together to build the medium voltage power output of the drive system. This patented configuration gives the Perfect Harmony many advantages when it comes to maintenance, power quality and reliability. It also provides the basis for one of its most most important advantages – increased reliability through the advanced cell bypass option.

### Versatility

The proven technology of the Robicon Perfect Harmony drive meets the needs of customers in many industries, from water treatment to energy production to chemical processing. Siemens is the only industrial power controls manufacturer to offer this level of system versatility to its customers.

And when it comes to retrofits, the Perfect Harmony upholds its reputation as the world's most versatile medium voltage drive. The Perfect Harmony is compatible with existing motor systems, regardless of age, brand or voltage/frequency – even synchronous motors.

You can be sure that the Perfect Harmony is compatible with your power system as it meets the most stringent IEEE 519 1992 requirements for voltage and current harmonic distortion.

The Perfect Harmony can accept many different input voltages and can provide motor output voltages up to 13,800 volts, putting it in a class by itself.

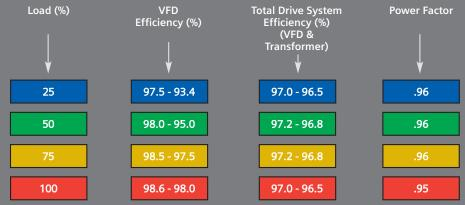
### **Efficiency**

The integrated Perfect Harmony maximizes efficiency in a number of critical areas. Integration helps provide quick and reliable start-ups, a smaller footprint and allows for the addition of power conversion redundancy. It all adds up to a smaller, more efficient and reliable system.



# System Performance

The Perfect Harmony exceeds .95 power factor at normal operating speeds without external power-factor correction capacitors. It also provides more than 98 percent VFD efficiency and 97 to 96.5 percent total drive system efficiency.



Efficiency and power factor values are based on centrifugal load characteristics for torque and speed.

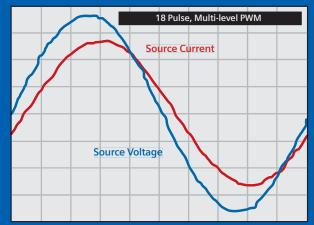


# **Clean Power Input**

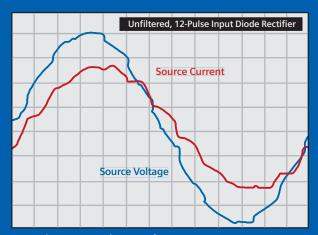
- The Robicon Perfect Harmony drive meets the most stringent harmonic requirements for voltage and current distortion.
- · Protects other on-line equipment from harmonic disturbance (computers, telephones, lighting ballast)
- Prevents "cross-talk" with other sensitive control and variable frequency drives
- Avoids costly harmonic filters and associated resonance problems



### Harmonic Comparison of Typical 1,000 HP 12-Pulse PWM Inverter vs. Perfect Harmony Series 1,100KVA, 5.75% Impedance Source



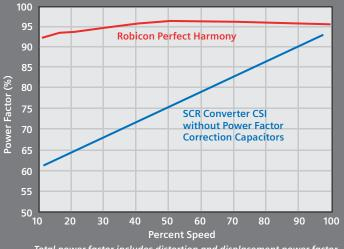
**Perfect Harmony Series Waveform** less than 3% total voltage distortion less than 5% total current distortion Meets IEEE 519-1992 at the input to the isolation transformer



12-Pulse Harmonic Waveform 5.9% total voltage distortion 8.8% total current distortion

### **Measured Power Factor**

### Typical System Efficiency Robicon "Perfect Harmony" Series vs. CSI PWM or LCI



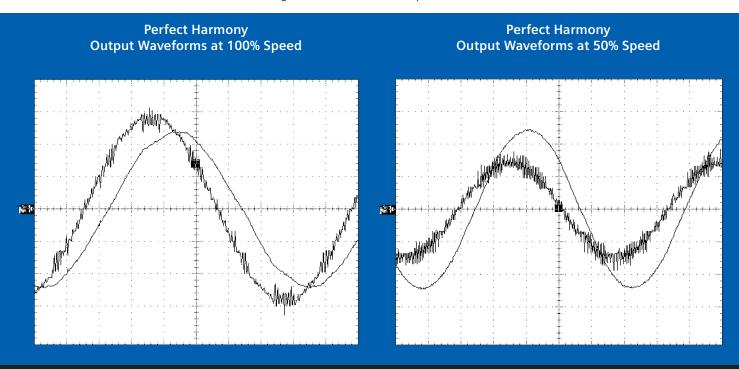
Total power factor includes distortion and displacement power factor.



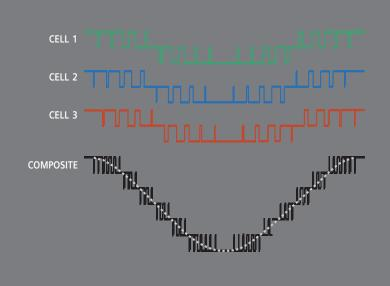
System efficiency includes isolation transformer, harmonic filter, power factor correction and drive.

# **Power Quality Output**

- No common mode motor insulation stress
  - Perfect Harmony includes an isolation transformer integral in common mode dissipation
  - Motor does not require 10 to 13 kV insulation
- Drive is compatible with both new and existing 1.0 service factor induction or synchronous motors from any manufacturer without any special design considerations
- No significant VFD induced torques pulsations even at low speeds
- No need for expensive flexible couplings
- No additional VFD induced motor heating
- No cable length restrictions
- Allows standard motor insulation decreasing the motor insulation requirements to less than an across-the-line start motor



### Multi-Level, Pulse-Width Modulated, Output-Voltage Waveform





# Maximizes Uptime Through Redundancy and ProToPS™ Process Control



### Reliability

The reliability of the Perfect Harmony drive is second to none due to Siemens' common-sense approach to component selection and design. Traction grade insulated Gate Bipolar Transistors (IGBTs) form the backbone of the Perfect Harmony drive. Built-in high volumes and serving as a proven power device across the industrial power control industry, IGBT technology has been in existence for more than a decade. The stability and availability of IGBTs give you reliable, long-term, life-cycle confidence. But that's just the start of our forwardthinking design.



### Advanced Cell Bypass

The Perfect Harmony is engineered to withstand failures that would overwhelm conventional drives because

Equivalent Circuit of 4160 Volts Typ. 4-Cell Generation<sup>3</sup> (Line-to-Line) Harmony Drive with all cells in service VCB

Advanced Power Cell Bypass

we've added redundancy options into the system. Our patented, cell-based configuration maximizes uptime and simplifies modifications. Through a redundant bypass control that is completely separated from each power cell, the Perfect Harmony ensures automatic bypass of a failed power cell in 250 milliseconds (less than 1/4 of a second).

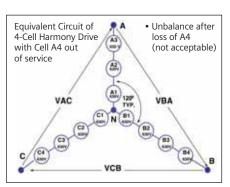
Another feature that bolsters the Perfect Harmony's reliability is its control strategy. **Our Process Tolerant Protection Strategy** (ProToPS™) is a groundbreaking process control system available exclusively from Siemens. Instead of tripping the drive and automatically shutting down the system due to a malfunction, ProToPS provides a hierarchical system of warnings. This control strategy allows time to evaluate

to avoid a system shutdown. ProToPS has proved invaluable for many of our Perfect Harmony customers, including strategic power plants, refineries, water and wastewater facilities, and process plants. **Factory System Test** 

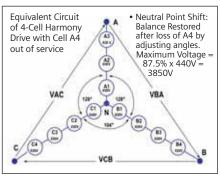
the situation and respond appropriately



Upon delivery, you can be confident that the Perfect Harmony will get your process running because we have the ability to test every product as a complete system at full load. At our factory, we test every transformer and power converter together so that any imperfections can be identified and corrected before the product is shipped. In addition, factory testing allows accurate efficiency measurements. We also verify sequence of operation and protection to ensure that the Perfect Harmony system matches your needs.



Advanced Power Cell Bypass

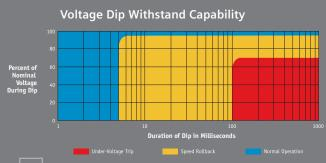


Advanced Power Cell Bypass



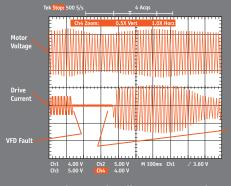
### Voltage Dip Withstand Capability during Full Load, Nominal Voltage

The Perfect Harmony operates continuously, even during a 30 percent voltage dip.



### **Protecting Process Quality**

If a power cell is bypassed, there is minimal degradation of the motor's output power quality, as the Perfect Harmony's advanced power cell bypass system ensures that your process is uninterrupted.



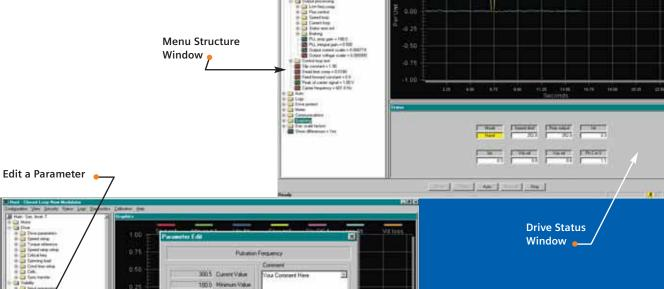
Advanced Cell Bypass Results

### **Easy Set-up and Control**

- Easy to use high function key pad on the door
- Touch-screen interface on door also available
- Auto-tune feature shortens start-up and guarantees operational efficiency
- Drive tool runs on PC's which can interface through the RS 485 or ethernet ports that are standard
- Other protocols supported:
   Modbus Plus™
   DeviceNet Profile 12™
   ControlNet™
   PROFIBUS DP™
   Other connectivity as required by the user

## **Control Drive Tool**

- Provides windows-based graphical user interface
- Has full functionality
- Same menu structure as keypad interface



50000 MomenValue 17981 DelmikValue

See | See |

g

**Graphic Window** 

# Trusted in the Most Demanding Applications

The Perfect Harmony is regularly applied by the most reliability and quality conscious industries and their most demanding applications.

### Oil and Gas

ESP's – offshore and onshore for powering electrical submersible pumps at cable lengths up 35 km (22 miles) without complicated output filters.

High Speed Compressors - process critical high speed applications for liquefied natural gas and refineries consistently choose the Perfect Harmony because it delivers sinusoidal power at output frequencies of 330 hertz and beyond making these systems less complicated, more efficient and lowering their life cycle maintenance.

### **Power Generation**

Induced and forced draft boiler fans – when the power has to be delivered the Perfect Harmony has been the overwhelming choice of the U.S. power generation market because of the Siemens' engineering expertise and the remarkable reliability that the each and every installation has shown.



### Water

In more than 20 countries, the Perfect Harmony drive is the medium voltage drive of choice for all types of critical clean water and wastewater pumping applications.

Adding to the versatility of the Perfect Harmony drive, it is available with forced-air-cooling (bottom) or self-contained, closed-loop, water-cooling (top). Redundant pumps are standard on water-cooled units. Redundant blowers are a standard option for air-cooled units. The multi-cell design allows quick rack in/out of power cells, making maintenance of the Perfect Harmony very quick and simple. A hydraulic "cell lifter cart" is an option for larger cell designs.





## Marine

The Perfect Harmony helps our marine customers reduce costs and enhance power quality and reliability, while maximizing space. Additionally, the Perfect Harmony offers regeneration capability that many marine customers demand. Through Siemens' alliances with ship owners, designers and leading component suppliers, we can product comprehensive electrical systems for all types of marine applications.

# Paper

Through an advanced control strategy called sensorless or closed-loop vector control, the Perfect Harmony drive provides precise torque and speed control to a wide range of demanding applications in the pulp and paper industry.





Through Siemens' alliances with ship owners, designers and leading component suppliers, we can provide comprehensive electrical systems for all types of marine applications, including complete ship propulsion and thruster systems for merchant, naval and scientific ships; drilling and exploration platforms; passenger ships; and waterway ferries.

# A History of Continuous Improvement

Siemens has consistently led the industry in innovation and quality. As power switching device technology advances and increases output voltage capability, Siemens improves each generation of the Perfect Harmony in three key areas: fewer parts, increased efficiency and a smaller drive footprint.

Moving forward, Siemens will remain on the leading edge of medium voltage technology with the following features on future Perfect Harmony drives:

- Intuitive interface systems to make the Perfect Harmony drive more user friendly
- Installation wizards for quick and easy start-up

- Remote monitoring and control to allow customers or Siemens to operate the drive, manage its performance or diagnose service concerns from any global location
- Intelligent diagnostics to empower the Perfect Harmony drive to independently and automatically correct service concerns
- Parallel redundant control systems to provide peace of mind to customers requiring maximum reliability through redundancy of all drive functions to help prevent disruptions

Siemens' investments in emerging technologies will culminate as these features are introduced in upcoming generations of the Perfect Harmony drive.



Cinergy Corporation Inc., the largest non-nuclear electric supplier in the U.S., is improving the efficiency of its Cinergy/PSI Gibson Generation Station in Owensville, Ind., by installing 15 sets of 6600 V Perfect Harmony drives and Robicon motors as part of an environmental compliance project. The total capacity of the new drives and motors will be more than 150,000 HP, which will contribute to the site's overall capacity of 3,380 megawatts. Gibson Station is the third largest coal-fired generating station in the country, generating approximately 20,000,000 net megawatt hours annually.

# **Setting the Standard in High-Power Conversion**

At Siemens, we lead the way with industry "firsts" in medium voltage drive technology. Since its introduction in 1994, the Perfect Harmony drive has set the standard for medium voltage technology and continues to innovate. We constantly solicit customer

feedback and use it to guide product enhancements. Advances, however, are made without "reinventing the wheel." While others change their drive topology, Siemens maintains the same topology from generation to generation. Our customers have the option to easily upgrade their drives with the latest available technology and features. By keeping the same topology, our customers see a reduction in maintenance and spare parts, as well as an increase in quality and reduced life-cycle costs.

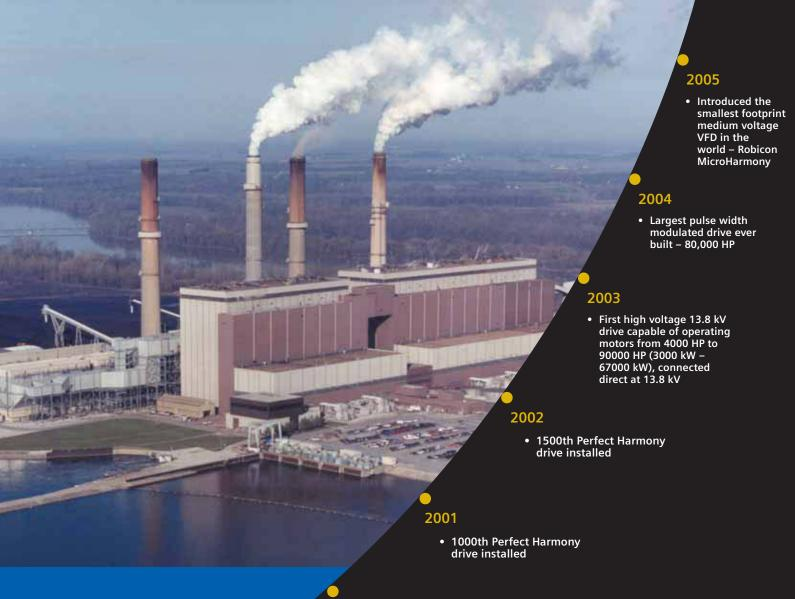
1994

- Developed cell-based modular technology, making medium voltage drives easier to scale and service, while providing a smaller footprint
- · First IGBT-based drive at medium voltage
- First fully integrated medium voltage drive to meet all IEEE 519 compliance standards without optional equipment
- First filterless, standard, motor-compatible, medium voltage drive
- First extended cable-length medium voltage drive to power an electrical submersible pump motor



• First IGBT-based 6.6 kV drive without an output transformer 1996

 First IGBT-based drive above 10000 horsepower (7500 kW)



# 2000

• First voltage-fed drive to operate a medium voltage synchronous motor

# 1999

 First drive to provide process-transparent, cell-bypass capability and neutral-point shift

## 1998

- First drive to offer a process tolerant protection strategy (ProToPS™)
- 500th Perfect Harmony drive installed

# Protecting Our Customers' Investments with Superior Service and Support

Siemens' service and support network is never more than a phone call away. Representatives are ready 24 hours a day, seven days a week, to assist customers with immediate technical support geared to handle every phase of installation, startup, maintenance and troubleshooting.

### Our services include:

- Around-the-clock field service
- Preventative maintenance
- · Product refurbishment
- Training
- After-market spare parts
- Upgrades
- Repairs and exchanges
- Specialty services

### **Our Commitment**

Siemens is proud of its reputation for long-term service of its products, including the Perfect Harmony. We are committed to providing complete life-cycle support. We never relinquish the responsibility for servicing our products to the full satisfaction of our customers, regardless of the age of the product. To extend the lifespan and increase the functionality of the drive, the Siemens refurbishment program provides our customers with the opportunity to upgrade their Perfect Harmony drive with new technology as it becomes available.

### **Local Convenience**

Because we are accustomed to providing on-site service for all of our customers, we have the extensive reach of a dedicated, global service force. Each of our service representatives is fully trained in variable frequency drives. We are committed to growing our sales and service staff and branching out into new regions to support the growth of our installed base.

All Siemens LD-R service representatives are fully trained in medium voltage variable frequency drives, giving Siemens the largest medium voltage service organization in the world!





# **Output Parameters**

Rated Motor Voltage Single Drive Configuration

2.3 kV	3.3 kV	4.16 kV	6.0 kV	6.6 kV	11 kV
Output Output Current kVA	Output Output Current kVA	Output Output Current kVA	Output Output Current kVA	Output Output Current kVA	Output Output Current kVA
70 300 100 400 140 500 200 800	70 400 100 600 140 800 200 1000	70 500 100 700 140 1000 200 1500	70 700 100 1000 140 1500 200 2000	70 800 100 1000 140 1500 200 2000	500 8000 800 15000 1400 25000
260 1000 315 1250	260 1500 315 1750	260 1750 260 1750 315 2000	260 2500 260 2500 315 3000	260 2000 260 3000 315 3500	13.8 kV
375 1250 375 1500 500 2000	375 1750 375 2000 500 2500	375 2500 375 2500 500 3500	375 4000 500 5000	375 4000 500 5500	Output Output Current kVA
660 2500	660 3500 880 5000 1250 7000	660 4500 880 6500 1250 9000	660 7000 880 9000 1250 13000	660 7500 880 9500 1250 14000	500 10000 800 18000 1400 31000

 ${\it Maximum output frequency - 330 \ Hz \ (with \ derating)}. \ \ {\it Speed-control \ range - 1:1000 \ (with \ encoder)}.$ 

# **Technical Specifications**

General		Cooling Type		
Power semiconductors	IGBTs; diodes	Air-cooled	Forced-air cooling with integrated fans	
Line-side converter 18- to 36-pulse diode rectifier (standard)		Permissible ambient and cooling, medium temperature		
Motor-side converter Multi-level converter (PWM) with IGBT power modules		- In operation	0°C to + 40°C: 100% load capability +40°C to 50°C: current derating	
Closed-loop control	Sensorless closed-loop control, fully digital with signal processor	- During storage	-25°C to +55°C	
		- During transport	-25°C to +70°C	
Drive quadrants	Driving: 2 directions of rotation (2 quadrant), 4 quadrant option	Water-cooled	Deionized water with integrated water-to-water heat exchanger	
Potential separation: Power section Fiber-optic cable		Permissible ambient temperature		
- Open- and closed-loop contro		- In operation	+0°C to + 40°C	
Permissible humidity rating	Relative air humidity < 95% non-condensing	- During storage	-25°C to + 55°C (without deionized water)	
Noise level	Approx. 75 dB (A)	- During transport	-25°C to + 70°C	
Efficiency (standard version)			(without deionized water)  Permissible cooling medium temperature (raw water)	
Regulations compliances	IEEE, ANSI, NEMA, UL, CSA, CE	- Intake	+5°C to 35°C	
Paint finish	ANSI 61 Gray	- Outlet	Max. +40°C	
Degree of protection	Acc. to DIN VDE 0470, IEC 60529, EN 60529	Supply Data		
- Standard	IP31 (air-cooling) IP52 (water-cooling) NEMA 1 (air-cooling) NEMA 12 (water-cooling)	Standard	2.3 to 15 kV	
		Special option	< 2.3 and > 12 kV	
		Control voltage	1 Ph, 120 VAC or integrated to	
- Optional	IP42 (air-cooling)	J	auxiliary supply	

ProToPS™ Alarm and Trip Examples (All Configurable)							
Alarms	Meanings	Alarms	Meanings				
Overspeed	Alarm speed threshold reached	Underload	Underload alarm				
Overcurrent	Alarm current threshold reached	Single-input phasing	Loss of one input phase				
Motor temperature	Alarm motor temperature threshold reached	Ride through	Drive in ride-through operation (input voltage dip)				
Network failure	Communication problem						
Speed reference signal loss	Loss of speed feedback signal						

### **CUSTOMER SERVICE AND SUPPORT CALL CENTERS**

### Siemens Energy & Automation, Inc.

North America, Mexico and Central America 500 Hunt Valley Road New Kensington, PA 15068 Phone: 724-339-9501 Fax: 724-339-9562

Canada

5314 89th Street Edmonton, AB T6E 5P9 Phone: 780-414-6095 Fax: 780-469-2177

Asia-Pacific

No. 460 Gao Xiang Huan- Road Gaodong Industry Park Pudong New Area Shanghai 200137 China

Phone: 86-21-5848-3308 Fax: 86-21-5848-2538 United Kingdom Lincoln Road Cressex High Wycombe Bucks, United Kingdom Phone: 44-01494-833-659 Fax: 44-01494-526210

**South America** Rua Karl Richter

58 Columbus Tower 2, Ofc. 34 05709030 Sao Paulo

Brazil

Phone: 55-11-3507-1922 Fax: 55-11-3507-1707

Siemens After-Hour Support North America: 1-800-241-4453 International: 770-740-3505 Representative

For Perfect Harmony product inquiry, call your local LD R representative or sales office listed above.

## Siemens Energy & Automation, Inc.

3333 Old Milton Parkway Alpharetta, GA 30005

1-800-241-4453

info.sea@siemens.com

www.sea.siemens.com/drives

### ©2005 Siemens Energy & Automation, Inc. All Rights Reserved

Siemens is a registered trademark of Siemens AG. Product names mentioned may be trademarks or registered trademarks of their respective companies. Specifications are subject to change without notice.